


- Apply Copper Glow on bottom lid to crease
- Apply Gold Coast on upper lid and blend down to crease
- Apply new Black Gel Eyeliner on top lid and sweep up
- Black Mascara
- Blend Strawberry Cream Mineral cheek color
- Finish Color Me coral Mary Kay True Dimension Lipstick




# The Spring Party Look

- Sweep Gold Coast mineral eye color all over eyelids and up to brow bones.
- Brush Iris mineral eye color into creases and along lower lashlines.
- Line lashlines with NEW Mary Kay® Gel Eyeliner With Expandable Brush Applicator in Jet Black, creating a "wing" at the outer corners
- Dust Cinnamon Stick mineral cheek color across upper cheekbones into the hairline.
- Brush on Mary Kay® Ultimate Mascara™ in Black, accentuating with extra mascara at the outer corners
- Line lips with Neutral lip liner and blend.
- Apply Toffee creme lipstick,
- Top with Cream and Sugar lip gloss.




- Apply the brown shade from the NEW limited-edition<sup>†</sup> Stonewashed eye duo into the inner corners.
- Smudge the blue shade onto eyelids and blend up to creases, then use it to line the lower lashlines
- Apply NEW Mary Kay® Gel Eyeliner With Expandable Brush Applicator in Jet Black along the upper lashlines, creating a "wing" at the outer corners.
- Using NEW Mary Kay® Bronzing Powder, apply the Medium-Dark shade, brushing in a '3' shape from the temples to the cheekbones to the jaw.
- Then, dust Sparkling Cider mineral cheek color onto the apples of the cheeks.
- Apply Toffee creme lipstick, then top with Café au Lait lip gloss
- Apply Black mascara



### Sunset Sweetheart

- Apply the yellow shade from the NEW limited edition Summer Sunset Springy Eye Duo across the eyelids and the into the inner corners.
- Apply the bronze shade from crease to brow bones.
- Use the NEW Mary Kay Gel Eyeliner in the Jet Black to recreate her classic winged cat eye.
- Apply in Black Mascara
- Apply Sparkling cider Mineral cheek color
- Clear Lip liner
- Apply Lip Gel in Cherry Twist part of the new Limited edition



# SPIN

- Electric Spring Baked Eye Trio
- Teal Me MORE Eye Crayon
- Black Mascara
- Cherry Blossom
- Purple Punch Lip Crayon
- Violet Vixen Jelly Lip Gloss





### Weekend With Friends

- Brush Hazelnut mineral eye color onto eyelids.
- Smudge Cinnabar mineral eye color along upper lashlines.
- Line upper lashlines with Espresso mineral eye color.
- Dust Sparkling Cider mineral cheek color across upper cheekbones into hairline
- Brush upper and lower lashes with Mary Kay® Lash Love® Mascara in I Black.
- Line lips with Clear lip liner,
- Apply Sunny Citrus creme lipstick all over.



## Spring Vacation

- Glide Apricot Twist cream eye color all over lids and up to the brow bones.
- Brush Iced Cocoa cream eye color onto the outer corners and along the lashlines.
- Apply Black eyeliner to upper and lower lashlines,
- then brush on Mary Kay® Ultimate Mascara™ in Black to upper and lower lashes.
- Using NEW Mary Kay® Bronzing Powder, apply the Medium-Dark shade, brushing in a '3' shape from the temples to the cheekbones to the jaw.
- Citrus Bloom Mineral Cheek Color
- Apply Natural Beauté True Dimensions™ lipstick,
- Top with Pink Luster lip gloss.



#### Mothers Day Look

- Brush Honey Spice mineral eye color into the inner corners of the eyes and below the brow bones.
- Glide Silky Caramel mineral eye color all over lids.
- Apply Sienna mineral eye color on the outer corners of the eyes and along the lower lashlines.
- Line upper lashlines with Black eyeliner,
- then soften with Coal mineral eye color.
- Dust Sparkling Cider mineral cheek color onto the apples of the cheeks and blend toward the hairline.
- Line lips with Soft Blush lip liner.
- Apply Icy Peach creme lipstick,
- Top with Fancy Nancy lip gloss.
- Black Mascara